

SUCCESS CASE

FERMAX INTEGRA APP: MEET IP INTERCOM AND H.A.







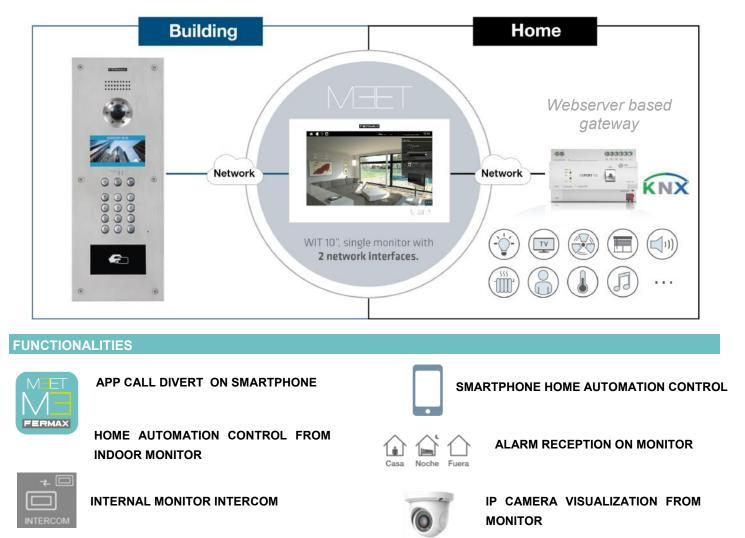
FERMAX



HA AND MEET IP SYSTEM INTEGRATION

It is possible to reduce costs on home automation projects by integrating the video intercom system with the home automation using MEET indoor monitors as the main user interface to control Home Automation.

SYSTEM ACHITECTURE



BENEFITS

- Integration costs are decreased by using a single touch screen, the MEET indoor monitor, instead of 2 touch screens for home automation and video intercom.
- Solution aesthetic is improved since the amount of devices is minimized to 1 single intercommonitor.
- Integration time and costs are dramatically reduced, due that there no SIP integration are required, so the Technical knowledge required to do the integration
- All specific residential video intercom functionalities are provided by FERMAX MEET system, which is designed to offer the best user experience for tenants and visitors.
- With the 10" WIT video monitor, building IP network and home local network are completely isolated thanks to its 2 RJx45 interfaces.

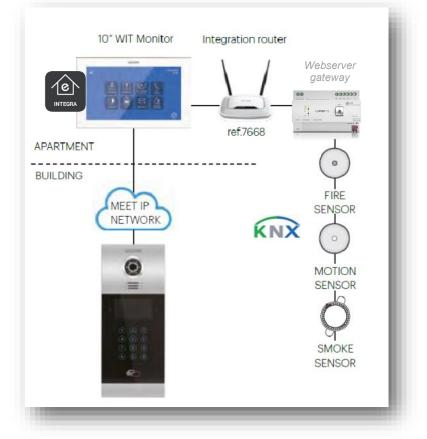








INTEGRATION ARCHITECTURE



In the same way the home automation can be controlled using smartphones or tablets, INTEGRA App can be used in the WIT monitor, since it is Android based. In this way we can provide a fixed and centralised control device in the installation.

WIT monitor can easily interact with HA gateway, which is the main link with the home automation devices at home.

WIT monitor is available in white and black colour and there is a smaller version of 7" in case it fits better into the project than the 10" version.



INSTALLATION REMARKS

INTEGRA APP installation on the monitor is done by a certification process, where the APP to be installed on the monitor must be sent and be certified by FERMAX so it can be installed through IP to all monitors.

Interoperability is based exclusively on eibPort V3 KNX-TP. For other product versions please contact our Technical Support.

WHY FERMAX?

FERMAX is a worldwide reference in the video intercom industry. The products have been installed in the most emblematic projects in the world. FERMAX Distribution network, which is present in more than 70 countries, will provide the best Support and assistance.









MEET PRODUCT REFERENCE NUMBERS



WIT 7" Y 10" INDOOR MONITORS





MEET ME CALL DIVERT

ref.9533

ref.953303

MILO 1 PUSHBUTTON OUTDOOR PANEL



KIN PANEL



MARINE PANEL

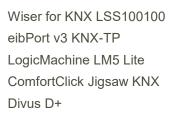
PANELS

9531	MILO DIGITAL VIDEO PANEL MEET
9532	MILO TOUCH VIDEO PANEL MEET
	Panel: 155x380x48mm. 1,2 Mpx
9536	DIRECTORY MILO PANEL MEET
	Flush box 143x357x58mm. Flush box not included.
9542	MILO PANEL FLUSH BOX- L MEET
	Flush box 143x357x58mm
9517	MILO DIGITAL PANEL SURFACE BOX MEET
	Flush box: 160x387x66-108mm
9533	1/W MILO VIDEO PANEL MEET
9534	1/W MILO VIDEO PANEL WITH PROX MEET
953303	1/W MILO VIDEO BLACK PANEL MEET
	Panel: 118x183x49mm. 1 Mpx.
9535	MEET PROXIMITY READER
	Panel: 118x183x49mm.
9543	MEET PANEL FLUSH - S
	Flush box: 105x172,5x63mm
1455	MARINE DIGITAL VIDEO PANEL MEET
	155x 410x 49mm
1459	MARINE PANEL FLUSH BOX MEET
	141x394x60mm
1445	KIN TOUCH PANEL MEET
	Panel: 185x405x50 mm
1449	KIN PANEL FLUSH BOX MEET
	Panel: 170x382x58 mm

FERMAX INTERCOM INDOOR UNITS

14721	7" WIT MONITOR PoE WHITE
14723	7" WIT MONITOR PoE BLACK 1 connector RJ-45. Dimensions: 212x132,5x20mm
14831	10" WIT MONITOR HOME AUTOMATION PoE WHITE
14833	10" WIT MONITOR HOME AUTOMATION PoE BLACK 2 connectors R-J45. Dimensions: 270x168x20mm
1489	10" WIT MONITOR FLUSH BOX Dimensions: 255x155x50mm
9541	MIO/WIT MONITOR CONNECTOR Mounting support for the MIO/WIT monitor on the wall. Includes monitor connection cables.
1496	MEET ME LICENSE (CALL DIVERT)

FERMAX INTEGRA APP



FERMAX

