



SUCCESS CASE

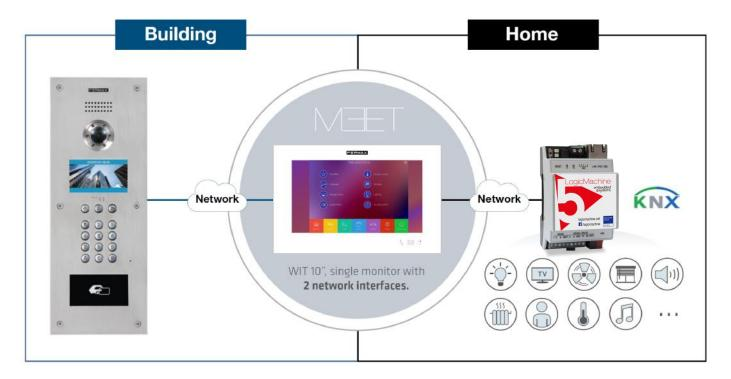
MEET IP INTERCOM AND LM5 LITE

embedded • systems





LM5 LITE GATEWAY INTEGRATION







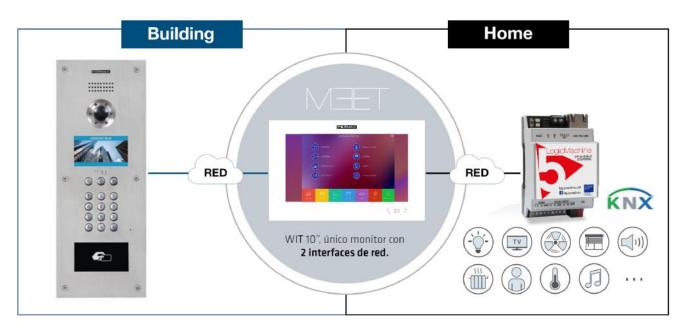




EMBEDDED SYSTEMS AND MEET IP SYSTEM INTEGRATION

It is possible to reduce costs on home automation projects by integrating the video intercom system with the home automation using MEET indoor monitors as the main user interface to control LM5 LITE home automation.

SYSTEM ACHITECTURE



FUNCTIONALITIES



APP CALL DIVERT ON SMARTPHONE



SMARTPHONE HOME AUTOMATION CONTROL

HOME AUTOMATION CONTROL FROM INDOOR MONITOR



ALARM RECEPTION ON MONITOR



INTERNAL MONITOR INTERCOM

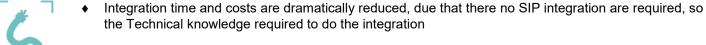


IP CAMERA VISUALIZATION FROM MONITOR

BENEFITS



- Integration costs are decreased by using a single touch screen, the MEET indoor monitor, instead of 2 touch screens for home automation and video intercom.
- Solution aesthetic is improved since the amount of devices is minimized to 1 single intercom monitor.



- ♦ All specific residential video intercom functionalities are provided by FERMAX MEET system, which is designed to offer the best user experience for tenants and visitors.
- ♦ With the 10" WIT video monitor, building IP network and home local network are completely isolated thanks to its 2 RJx45 interfaces.

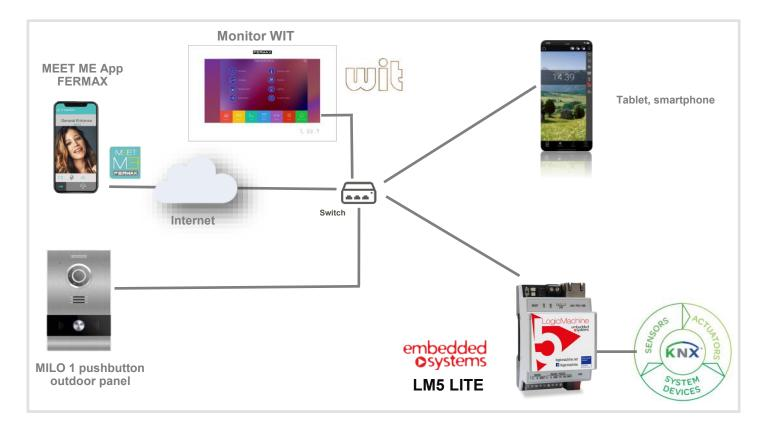








INTEGRATION ARCHITECTURE



In the same way the home automation can be controlled using smartphones or tablets, FERMAX INTEGRA App can be used in the WIT monitor, since it is Android 10 based. In this way we can provide a fixed and centralised control device in the installation.

WIT monitor can interact easily with LM5 LITE gateway, which is the main link with the home automation devices at home.

WIT 10" monitor is available in white and black colour and there is a smaller version of 7" in case it fits better into the project than the 10" version.



INSTALLATION REMARKS

INTEGRA APP installation on the monitor is done by a certification process, where the APP to be installed on the monitor must be sent and be certified by FERMAX so it can be installed through IP to all monitors.

Interoperability is based exclusively on LM5 LITE. For other product versions please contact our Technical Support.

With the WIT monitor Android 10, the **TOUCH 3 mode is compatible.**

WHY FERMAX?

FERMAX is a worldwide reference in the video intercom industry. The products have been installed in the most emblematic projects in the world. FERMAX Distribution network, which is present in more than 70 countries, will provide the best Support and assistance.









MEET PRODUCT REFERENCE NUMBERS



WIT 7" Y 10" INDOOR MONITORS







ref.9533

ref.953303

MILO 1 PUSHBUTTON OUTDOOR PANEL

MEET ME CALL DIVERT







MARINE PANEL



PANELS

MILO DIGITAL VIDEO PANEL MEET
MILO TOUCH VIDEO PANEL MEET Panel: 155x380x48mm. 1,2 Mpx
DIRECTORY MILO PANEL MEET Flush box 143x357x58mm. Flush box not included.
MILO PANEL FLUSH BOX- L MEET Flush box 143x357x58mm
MILO DIGITAL PANEL SURFACE BOX MEET Flush box: 160x387x66-108mm
1/W MILO VIDEO PANEL MEET
1/W MILO VIDEO PANEL WITH PROX MEET
1/W MILO VIDEO BLACK PANEL MEET Panel: 118x183x49mm. 1 Mpx.
MEET PROXIMITY READER Panel: 118x183x49mm.
MEET PANEL FLUSH - S Flush box: 105x172,5x63mm
MARINE DIGITAL VIDEO PANEL MEET 155x 410x 49mm
MARINE PANEL FLUSH BOX MEET 141x394x60mm
KIN TOUCH PANEL MEET
Panel: 185x405x50 mm
KIN PANEL FLUSH BOX MEET
Panel: 170x382x58 mm

FERMAX INTERCOM INDOOR UNITS

14721	7" WIT MONITOR POE WHITE
14723	7" WIT MONITOR POE BLACK 1 connector RJ-45. Dimensions: 212x132,5x20mm
14831	10" WIT MONITOR HOME AUTOMATION POE WHITE
14833	10" WIT MONITOR HOME AUTOMATION POE BLACK 2 connectors R-J45. Dimensions: 270x168x20mm
1489	10" WIT MONITOR FLUSH BOX Dimensions: 255x155x50mm
9541	MIO/WIT MONITOR CONNECTOR Mounting support for the MIO/WIT monitor on the wall. Includes monitor connection cables.
1496	MEET ME LICENSE (CALL DIVERT) up to 8 simultaneous users with the same license



Ref. EMBEDDED SYSTEMS LOGIC MACHINE LM5 LITE



